

### MORNING CONSULT



# **Member Survey**

NATIONAL COUNCIL FOR BEHAVIORAL HEALTH POLLING PRESENTATION

February 2021

## **Key Points**

### MORNING CONSULT

SLIDE / 2

## Two in three organizations (67%) report the demand for their organization's services has increased over the last three months, a 15% increase from August 2020.

Of the members who report their organization offers substance use disorder services, over half report (64%) the use of such services has increased in the past three months, a 13% increase from August 2020. Similarly, among those who offer youth mental health and substance use services, 63% say the demand has increased over the past 3 months.

68% of organizations have had to cancel, reschedule, or turn away patients over the past 3 months.

## There was a 15% increase since August 2020 in the percent of organizations who say they could survive financially for more than 2 years under the current situation.

Three in four organizations (77%) received more than \$100,000 from federal programs such as the PPP or Provider Relief Fund. Among those who received federal funding, a strong majority (87%) said this funding allowed their organization to restore staffing and/or programs.

#### Methodology

 $\mathbf{1}$ 

2

3

4

5

*This poll was conducted between February 1<sup>st</sup>- 18<sup>th</sup> 2021 among a national sample of 332 NCBH Members. The interviews were conducted online. Results from the full survey have a margin of error of plus or minus 5%.* 

Contents

MORNING CONSULT

1

### Impact of COVID-19 On Organization

• Impact on programs, workforce, patients, and finances



### Stimulus Funding



**Demographic Information of Organization** 

SLIDE / 3

## Impact of COVID-19 on Organizations

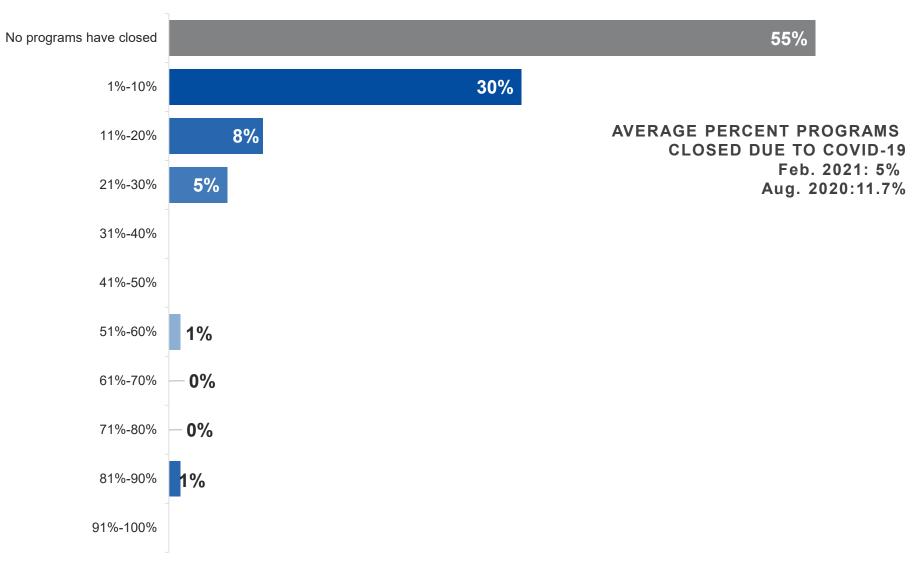
IMPACT ON PROGRAMS

MORNING CONSULT

SLIDE / 4

# Nearly half of organizations (45%) say their organization has closed some programs due to COVID-19.

Percent of programs within your organization currently closed due to COVID-19:



Impact of COVID-19 on Organizations

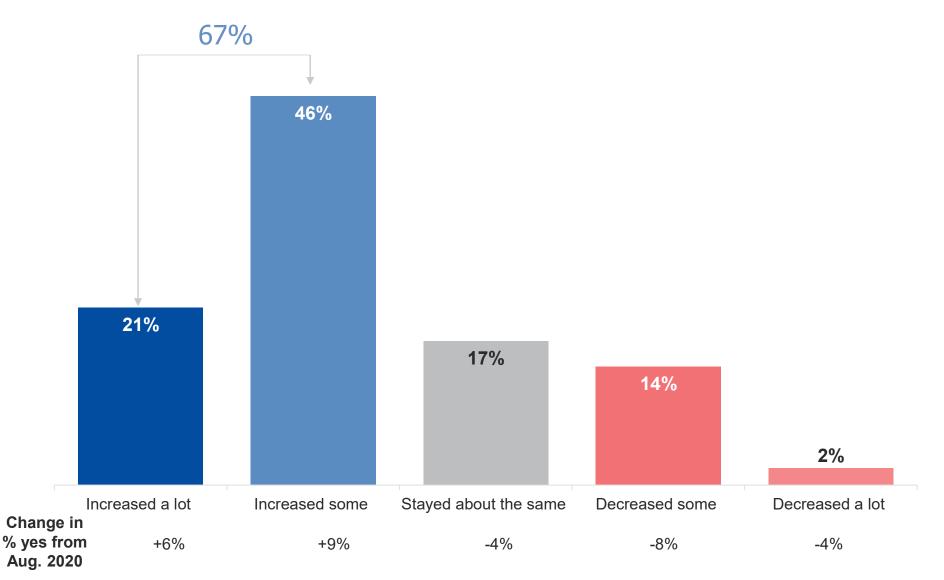
IMPACT ON PROGRAMS

MORNING CONSULT

SLIDE / 5

# Two in three (67%) report the demand for their organization's services has increased over the last three months, a 15% increase from August 2020.

Has the demand for your organization's services increased, decreased, or remained the same over the last 3 months?



Impact of COVID-19 on Organizations

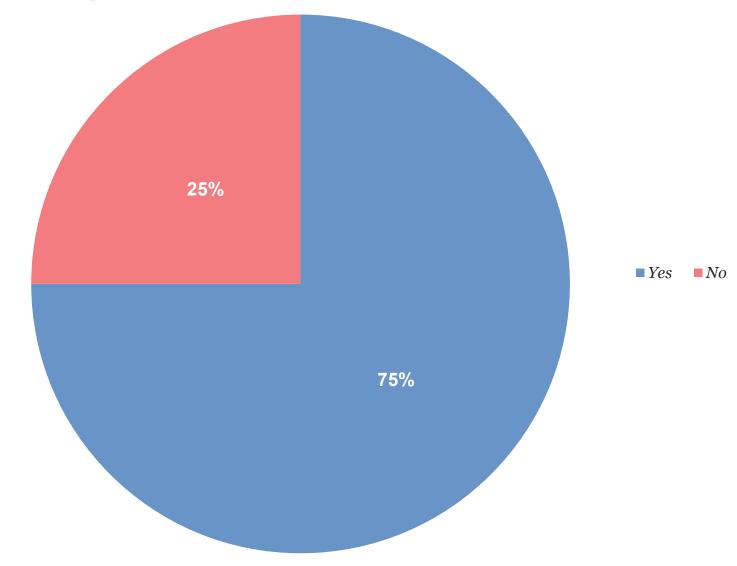
**IMPACT ON PROGRAMS** 

MORNING CONSULT

SLIDE / 6

Three in four members report their organization provides substance use disorder treatment.

Does your organization provide substance use disorder treatment?



Impact of COVID-19 on Organizations

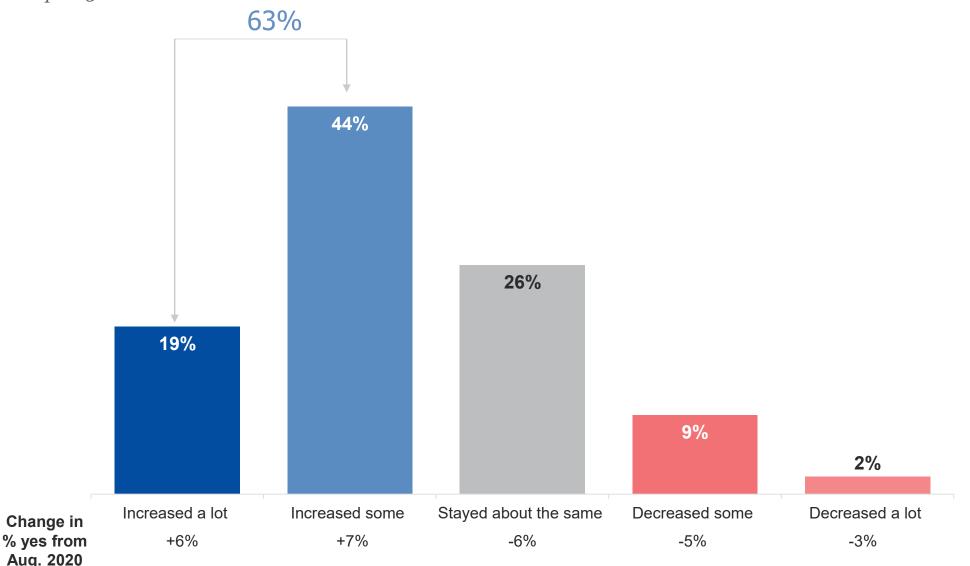
**IMPACT ON PROGRAMS** 

MORNING CONSULT

SLIDE / 7

Of the members who report their organization offers substance use disorder services, over half report (63%) the use of such services has increased in the past three months, a 13% increase from August 2020.

Has demand for substance use disorder services increased, decreased, or remained the same over the past 3 months?



Among those whose organization offers substance use disorder services, n=247

### Impact of COVID-19 on Organizations

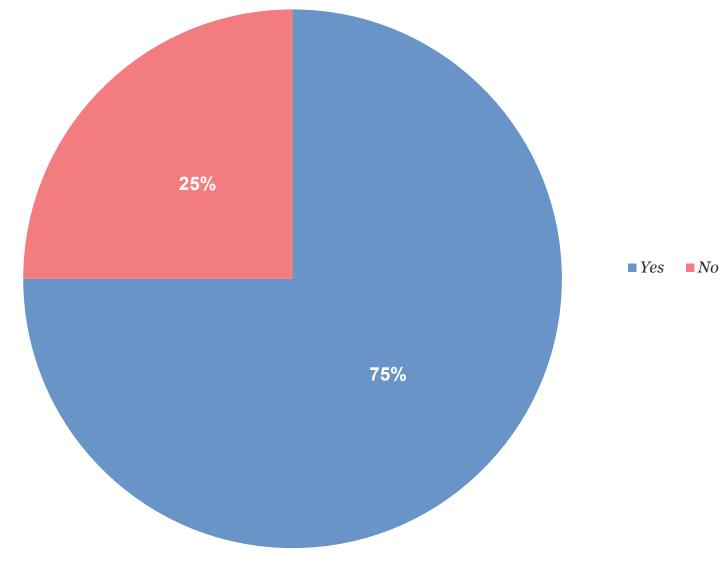
**IMPACT ON PROGRAMS** 

MORNING CONSULT

SLIDE / 8

# Three-quarters of members surveyed say their organization provides services for youth mental health and substance use disorder treatment.

Does your organization provide services for youth mental health and substance use disorder treatment?



Impact of COVID-19 on Organizations

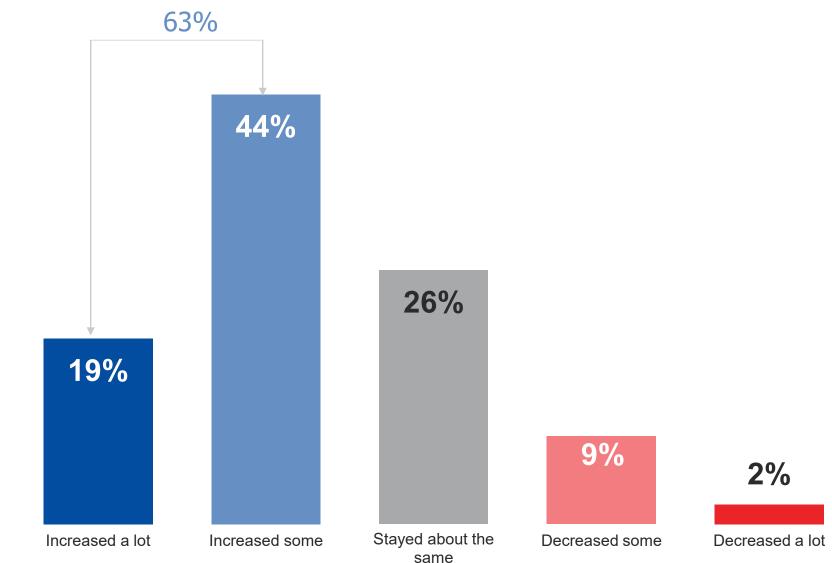
IMPACT ON PROGRAMS

MORNING CONSULT

SLIDE / 9

# Among those who do offer youth mental health and substance use services, 63% say the demand has increased over the past 3 months.

Has the demand for youth mental health and substance use services increased, decreased, or remained the same over the last 3 months?



Among those whose organization offers youth mental health and substance use disorder services, n=248

## Impact of COVID-19 on Organizations

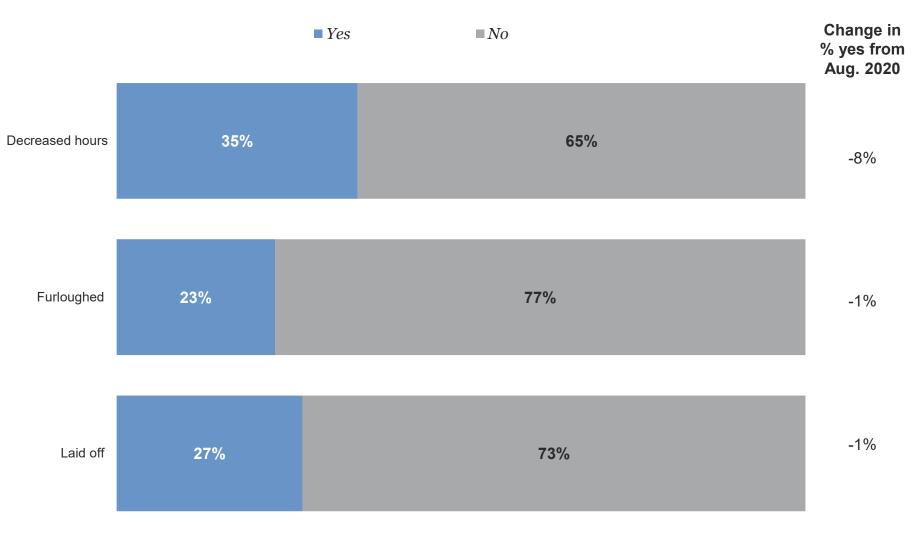
IMPACT ON WORKFORCE

MORNING CONSULT

SLIDE / 10

A quarter (27%) of organizations have laid off employees, a quarter (23%) have furloughed employees, and 35% have decreased hours of employees a result of COVID-19. The percent who said they have decreased hours of employees decreased 8% since August 2020.

Have you laid off or furloughed employees as a result of the COVID-19 outbreak?



## Impact of COVID-19 on Organizations

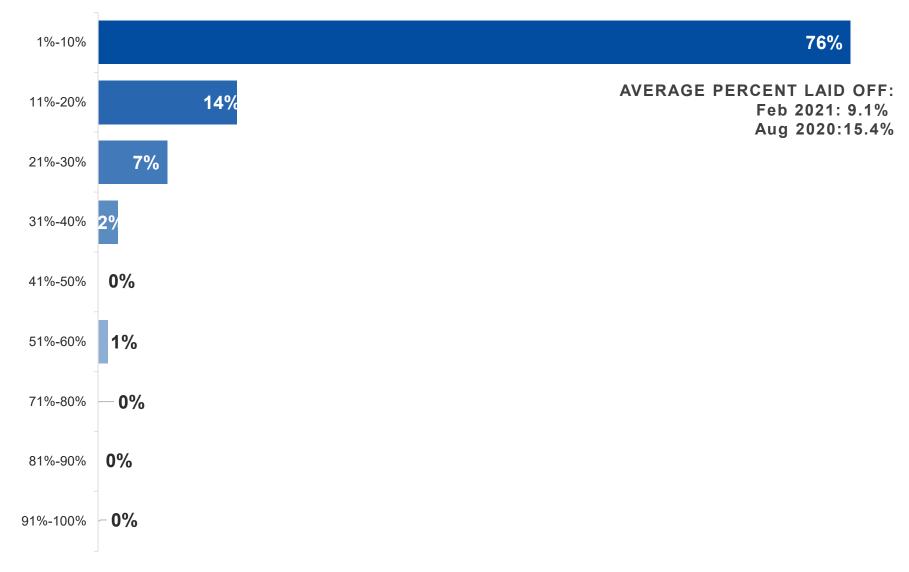
IMPACT ON WORKFORCE

### MORNING CONSULT

SLIDE / 11

## Among those who have laid off employees due to COVID-19, on average they have laid off 9.1% of their workforce.

About what percent of your work force have you **laid off** as a result of the COVID-19 outbreak?



Among those who have laid off employees, n=90

## Impact of COVID-19 on Organizations

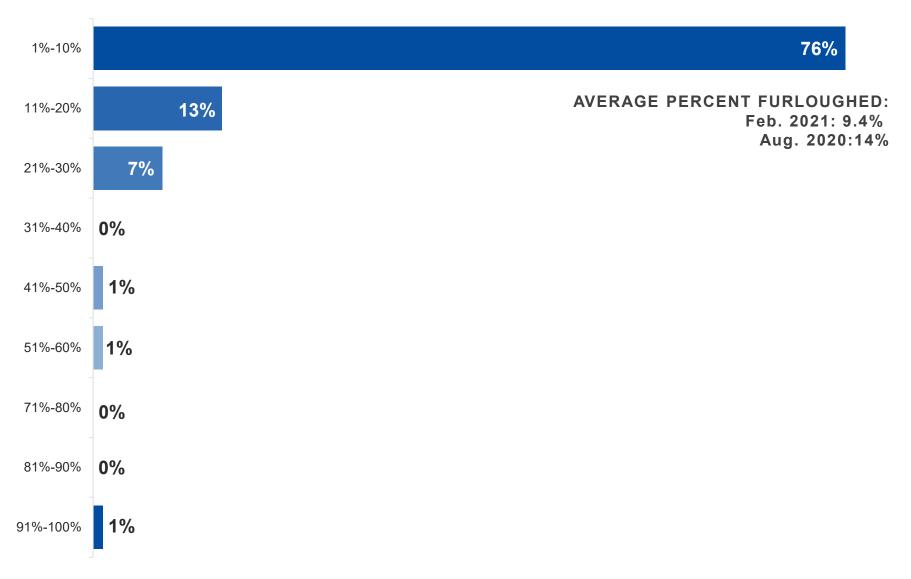
IMPACT ON WORKFORCE

MORNING CONSULT

SLIDE / 12

# Similarly, among those who have furloughed employees due to COVID-19, on average they have furloughed 9.4% of their workforce.

About what percent of your work force have you **furloughed** as a result of the COVID-19 outbreak?



Among those who have furloughed employees, n=76

## Impact of COVID-19 on Organizations

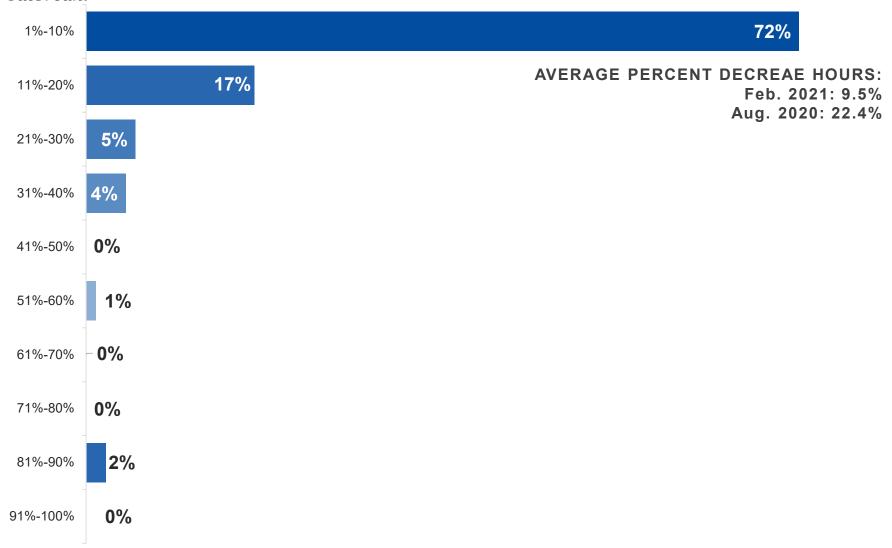
IMPACT ON WORKFORCE

### MORNING CONSULT

SLIDE / 13

# Among organizations who have decreased hours of employees due to COVID-19, on average they have decreased hours of 9.5% of their workforce, a 50% decrease from August 2020.

About what percent of your work force have you **decreased hours of** as a result of the COVID-19 outbreak?



Among those who decreased hours of employees, n=115

Impact of COVID-19 on Organizations

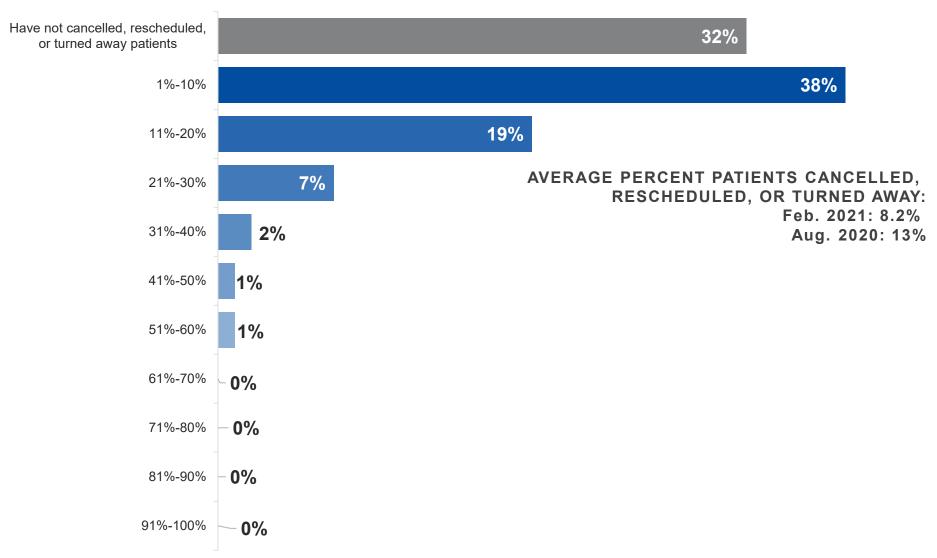
IMPACT ON PATIENTS

MORNING CONSULT

SLIDE / 14

# 68% of organizations have had to cancel, reschedule, or turn away patients over the past 3 months.

What percentage of patients have you needed to cancel, reschedule, or turn away in the last three months during the COVID-19 outbreak?



## Impact of COVID-19 on Organizations

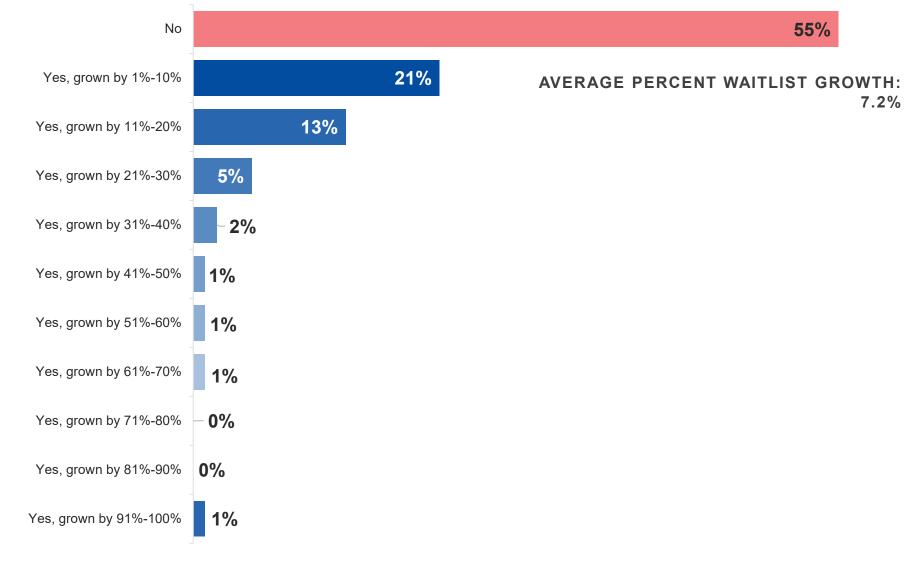
IMPACT ON PATIENTS

MORNING CONSULT

SLIDE / 15

# Nearly half (45%) of organization surveyed say their patient waitlist has grown in the past 3 months.

Has your organization's patient waitlist grown in the past 3 months? If yes, by what percent has your waitlist grown?



Impact of COVID-19 on Organizations

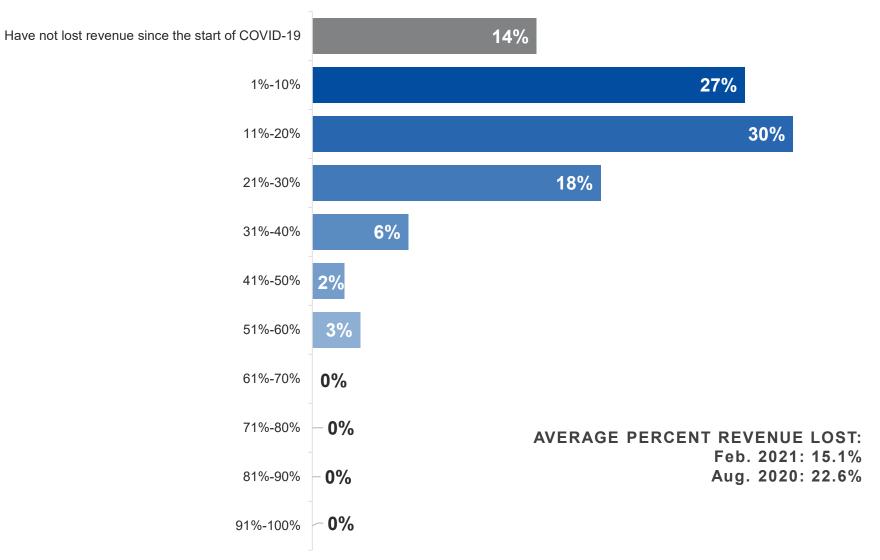
IMPACT ON FINANCES

MORNING CONSULT

SLIDE / 16

# On average, organizations have lost 15.1% of their revenue over the past three months during COVID-19.

About what percentage of revenue has been lost during the COVID-19 outbreak over the past three months? (As % of expected revenues for the three month period)



## Impact of COVID-19 on Organizations

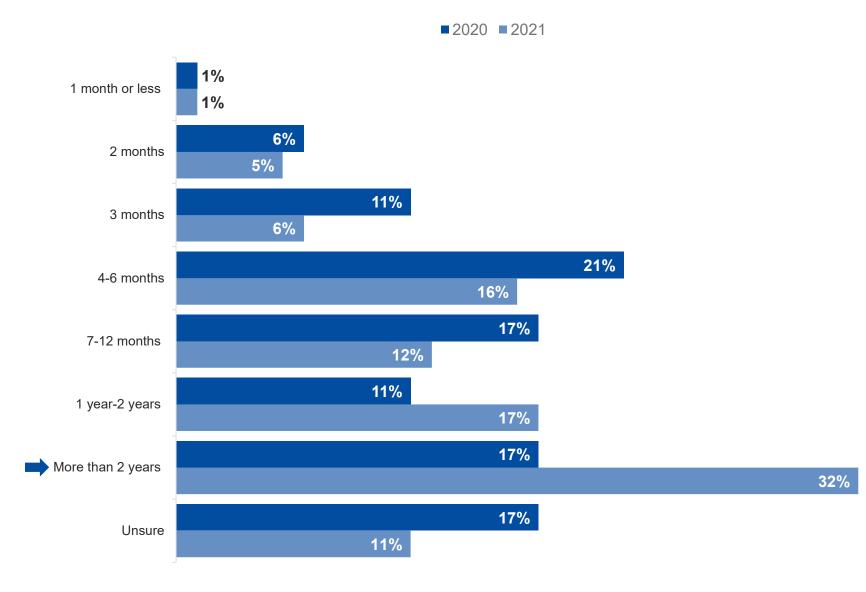
IMPACT ON FINANCES

### MORNING CONSULT

SLIDE / 17

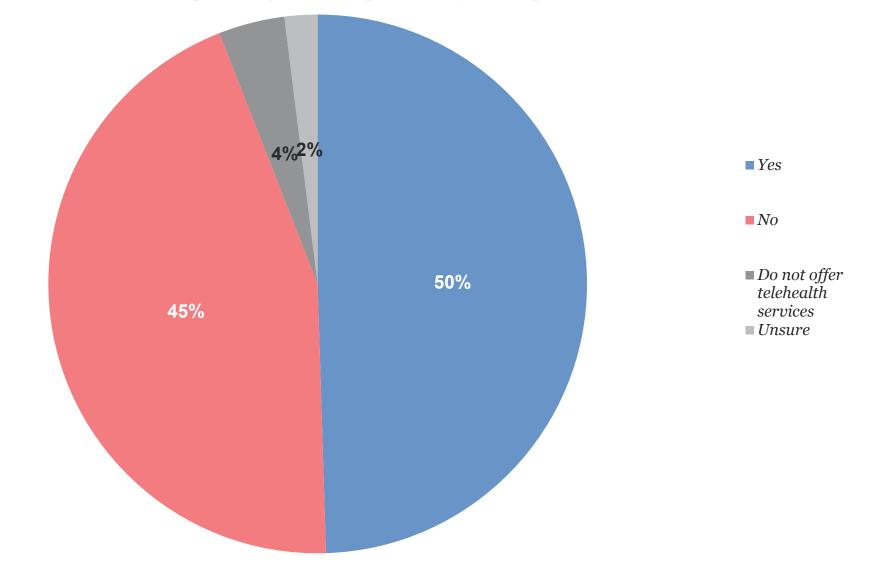
# There was a 15% increase in organizations who say they could survive financially for more than 2 years under the current situation.

About how many more months can your organization survive financially under the current situation?



Half of organizations say telehealth services are providing an equal amount of revenue from in-person services.

Are telehealth services providing revenue equal to that from in-person services?



## Impact of COVID-19 on Organizations

IMPACT ON FINANCES

MORNING CONSULT

SLIDE / 18

Contents

MORNING CONSULT

SLIDE / 19



### Impact of COVID-19 On Organization

Impact on programs, workforce, patients, and finances







2

**Demographic Information of Organization** 

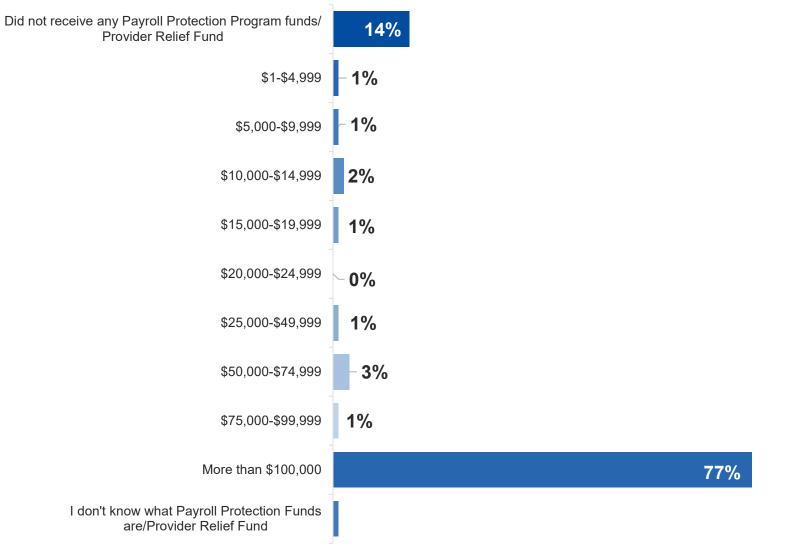
Stimulus Funding

MORNING CONSULT

SLIDE / 20

# Three in four organizations (77%) received more than \$100,000 from federal programs such as the PPP or Provider Relief Fund.

Approximately how much total funding, if any, did your organization receive from federal programs such as the Payroll Protection Program (PPP) or the Provider Relief Fund?



## Stimulus Funding

MORNING CONSULT

SLIDE / 21

# 80% of organizations with an annual operating budget between \$5-\$50 million received more than \$100,000 from federal programs.

Approximately how much total funding, if any, did your organization receive from federal programs such as the Payroll Protection Program (PPP) or the Provider Relief Fund?

### Among of PPP Funding Received By Organizations Annual Operating Budget

	Annual Operating Budget Under \$5 Million (n=71)	Annual Operating Budget <u>\$5-\$50 Million (n=241)</u>	Annual Operating Budget Over \$50 Million (n=20)
Did not receive any Payroll Protection Program funds	10%	14%	25%
\$1-\$9,999	2%	2%	0%
\$10,000-\$19,999	3%	1%	10%
\$20,000-\$49,999	3%	1%	0%
\$50,000-\$99,999	11%	2%	0%
More than \$100,000	69%	80%	65%
I don't know what Payroll Protection Funds are	1%	0%	0%

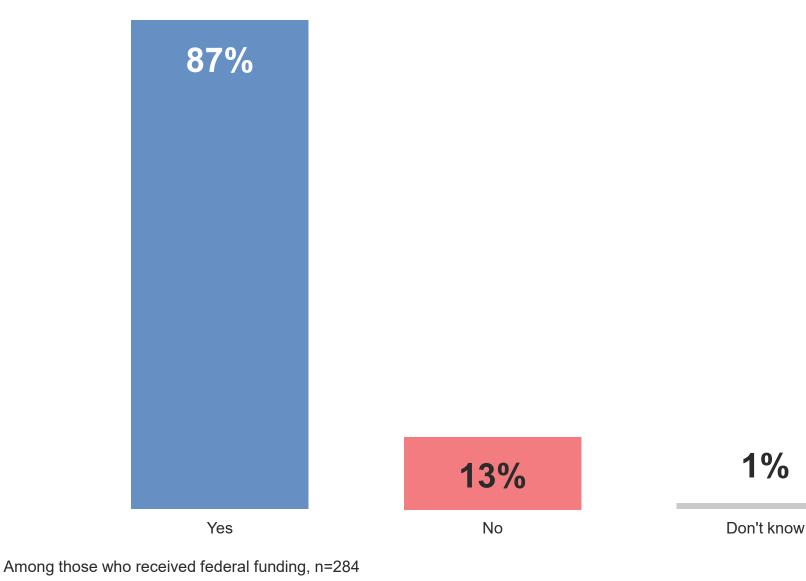
Stimulus Funding

MORNING CONSULT

SLIDE / 22

# Among those who received federal funding, a strong majority (87%) said this funding allowed their organization to restore staffing and/or programs.

Did the funding your organization received from the federal government allow your organization to restore staffing and/or programs?



Contents

MORNING CONSULT

SLIDE / 23



### Impact of COVID-19 On Organization

Impact on programs, workforce, patients, and finances



### Stimulus Funding



**Demographic Information of Organization** 

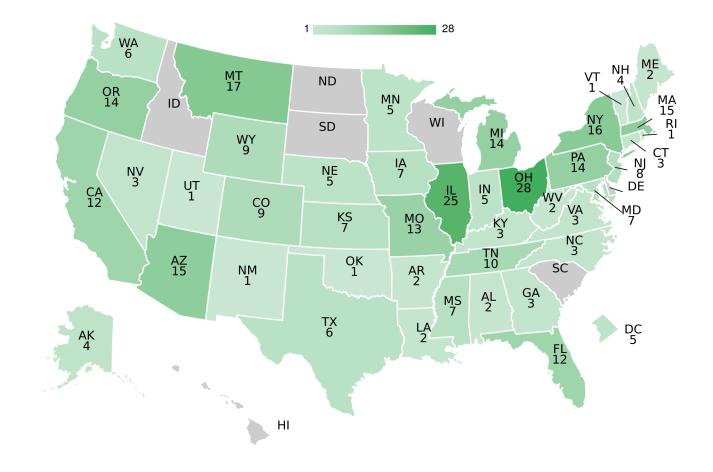
Demographic Information of Organization

MORNING CONSULT

SLIDE / 24

### **NCBH Member Respondents**

By State, February 1, 2021 - February 18, 2021



## Demographic Information of Organization

MORNING CONSULT

SLIDE / 25



